Technical Documents

<u>Index</u>

- Wiring Diagrams
- Schematics
- SpecificationsPartner Documents

Wiring Diagrams:





* contains Internal Wiring diagram

Heating Diagrams

Heating Controller	Combi Boiler (230v) *	S-Plan System	S-Plan-Plus (Radiators)	S-Plan-Plus (Manifold Wired to Boiler)	S-Plan-Plus (Manifold Not Wired to Boiler)	Immersion Heater *	Electric Heating *
Electric Switch	PDF	PDF	PDF	PDF	PDF	PDF	PDF
Electric Relay							PDF
Powered Thermostat	PDF	PDF					PDF

Underfloor Diagrams






Discontinued Devices





Schematics:


Control system	Schematic	
Heating Only	Combination Boiler PDF	
With Hot Water	On/Off Hot Water PDF	PDF Irish Hot Water PDF
S-Plan-Plus	PDF	
230v Underfloor (Multi-zone)	Wired Back to Boiler Wiring Centre: PDF No Wiring Centre: PDF Powered Room Thermostats: PDF	Not Wired Back to Boiler Wiring Centre: PDF No Wiring Centre: PDF
230v Underfloor (Single Zone)	Wired Back to Boiler PDF	Not Wired Back to Boiler PDF



Specifications:

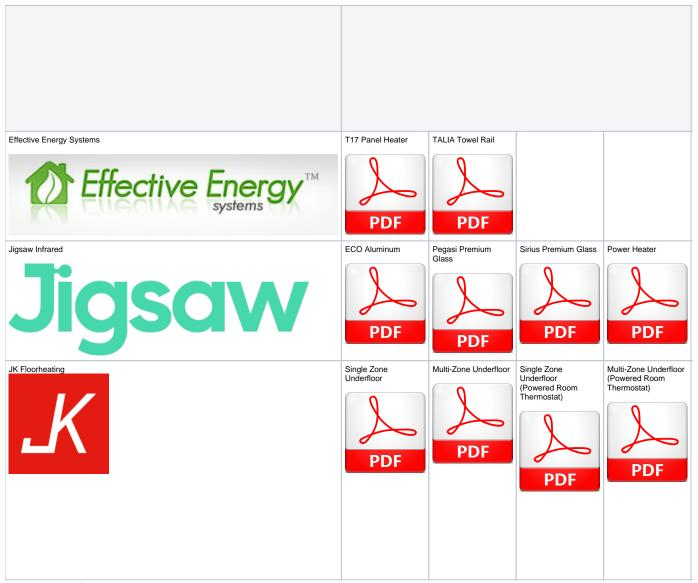






Partner Documents

Company	Product Information	



Related Information:

- Technical Documents
- 5. Installing the Underfloor Receiver Units
- 6. Installing the Electric Heating
 3. Installing the boiler Receiver Units
 8. Installing the Range Extenders